

2016 Florida Open Stage 1 Full House



Course Designer: Jenx/Smitty Rules:per USPSA Rules

START POSITION: Fingers touching any two poker chips.

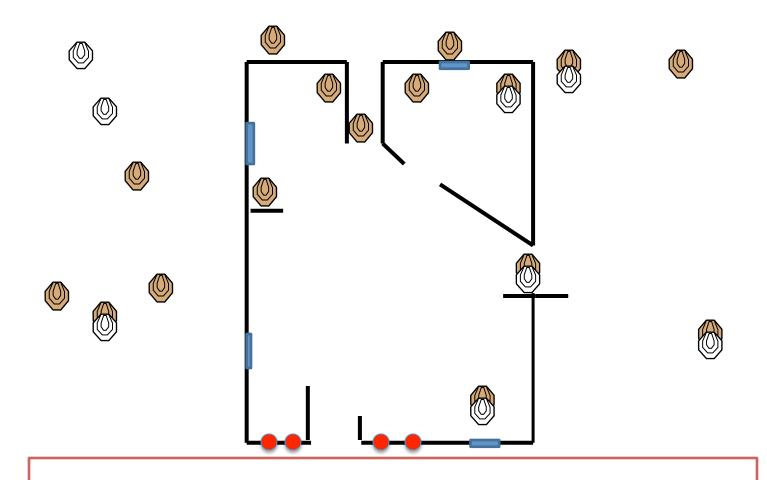
GUN READY CONDITION: Loaded and holstered.

STAGE PROCEDURE: On signal, engage targets from within shooting area.

SCORING: Comstock 32 Rounds, 160 Points

TARGETS: 16 Classic

SCORED HITS: Best 2 per Paper Audible - Last shot PENALTIES: Per USPSA Rules





2016 Florida Open Stage 2

Double Down

Course Designer: Jenx/Smitty Rules:per USPSA Rules



START POSITION: Sitting in chair, elbows on table, one hand holding cup, the other hand holding cards above the surface of the table. All magazines to be used on the stage are on barrels.

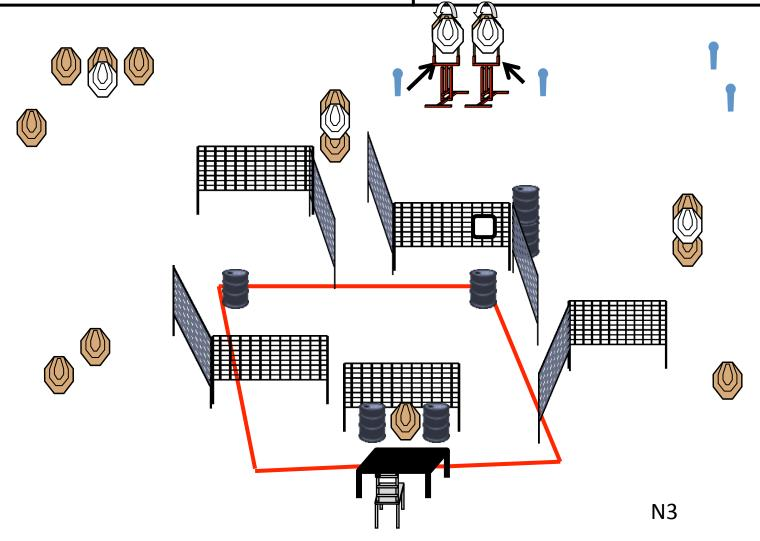
GUN READY CONDITION: Un Loaded and holstered. All Magazines on barrels

STAGE PROCEDURE: On signal, engage targets from within shooting area. Popper one activates MT 1, Popper 2 activates MT 2. both are disappearing.

SCORING: Comstock 32 Rounds, 160 Points

TARGETS: 14 Classic 4 Steel

Best 2 per Paper, Steel must fall Audible - Last shot **SCORED HITS:**





2016 Florida Open Stage 3 Lucky 7

Skooting

Course Designer: Jenx/Smitty Rules:per USPSA Rules

START POSITION: Standing in the shooting area, facing any direction, gun loaded and holstered, palms pressed together.

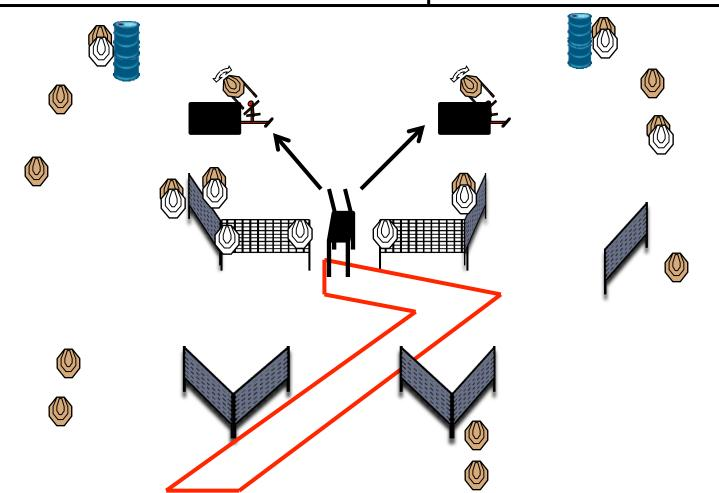
GUN READY CONDITION: Loaded and holstered.

STAGE PROCEDURE: On signal, engage targets from within shooting area. Left and right levers on table activate Swinger 1 and swinger 2 which are visible at rest.

SCORING: Comstock 32 Rounds, 160 Points

TARGETS: 16 Classic

SCORED HITS: Best 2 per Paper START-STOP: Audible - Last shot PENALTIES: Per USPSA Rules



N10



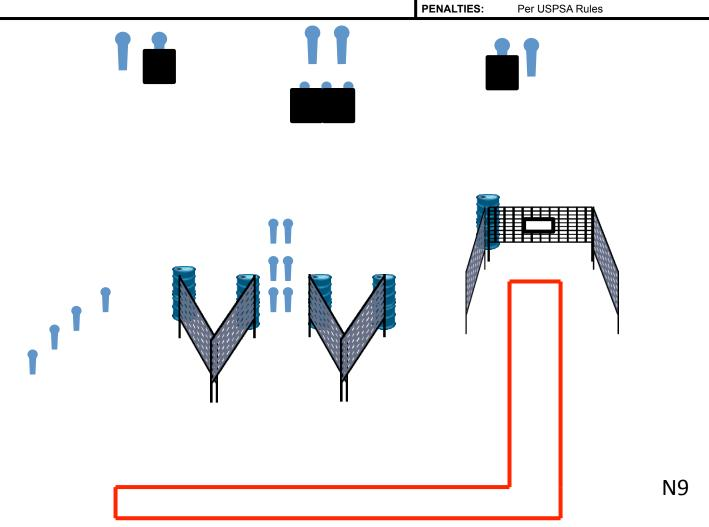
2016 Florida Open Stage 4

The Turn

Course Designer: Jenx/Smitty Rules:per USPSA Rules



START POSITION: Standing in the shooting area, facing any direction, holding giant cards in both hands.			
GUN READY CONDITION: Loaded and holstered.	SCORING: Comstock 24 Rounds, 120 Points TARGETS: 24 Steel		
STAGE PROCEDURE: On signal, engage targets from within shooting area.	SCORED HITS: Steel must fall to score START-STOP: Audible - Last shot		





2016 Florida Open Stage 5 **Jackpot**



Course Designer: Jenx/Smitty Rules:per USPSA Rules

START POSITION: Standing in the shooting area, facing any direction, hands at sides.

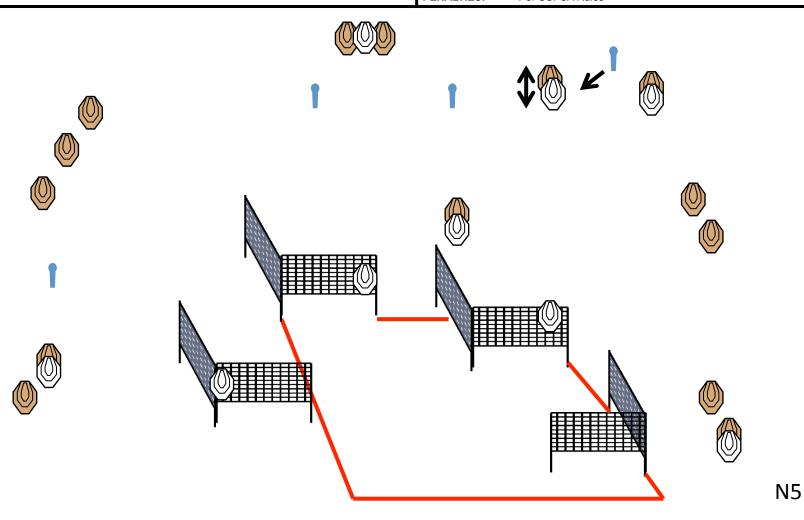
GUN READY CONDITION: Loaded and holstered.

STAGE PROCEDURE: On signal, engage targets from within shooting area. Popper 1 activates bobber which remains visible. The no shooting in front of bobber is metal.

SCORING: Comstock 32 Rounds, 160 Points

TARGETS: 14 Classic 4 Steel

Best 2 per Paper, steel down = 1A Audible - Last shot **SCORED HITS:**





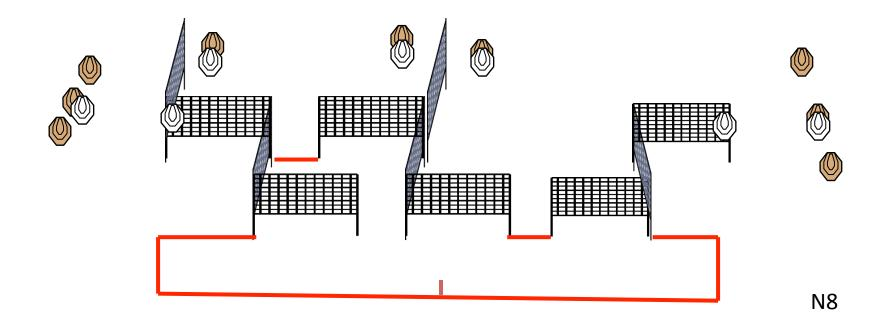
2016 Florida Open Stage 6 Ante Up



Course Designer: Jenx/Smitty Rules:per USPSA Rules

START POSITION: Standing in the shooting area one foot on each side of start stick, heals touching fault line, hands at sides.		
GUN READY CONDITION: Loaded and holstered.	SCORING: Comstock 32 Rounds, 160 Points TARGETS: 14 Classic 4 Steel	
STAGE PROCEDURE: On signal, engage targets from within shooting area.	SCORED HITS: Best 2 per Paper, steel must fall START-STOP: Audible - Last shot	
	PENALTIES: Per USPSA Rules	







2016 Florida Open Stage 7 Craps!



Course Designer: Jenx/Smitty Rules:per USPSA Rules

START POSITION: Sta	nding in shooting are	ea, each hand holding one die	e.
---------------------	-----------------------	-------------------------------	----

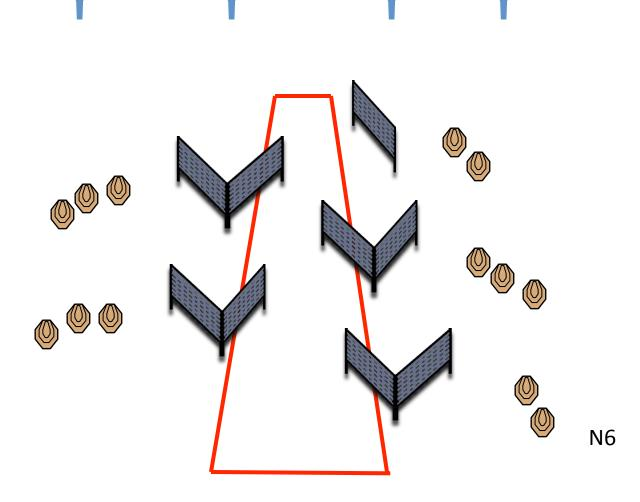
GUN READY CONDITION: Loaded and holstered.

STAGE PROCEDURE: On signal, engage targets from within shooting area.

SCORING: Comstock 30 Rounds, 150 Points

TARGETS: 13 Classic, 4 Steel

Best 2 per Paper, steel must fall Audible - Last shot SCORED HITS:





2016 Florida Open Stage 8 Roulette



Course Designer: Jenx/Smitty Rules:per USPSA Rules

START POSITION: Standing in the shooting area, holding roulette ball with both hands.

GUN READY CONDITION: Loaded and holstered.

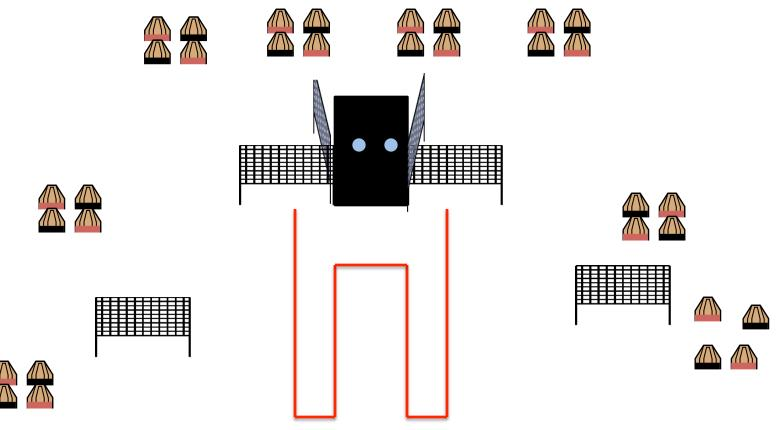
STAGE PROCEDURE Colored bottom border on targets is non scoring hard cover.

Bowling balls open ports.

SCORING: Comstock 32 Rounds, 160 Points

TARGETS: 32 Classic

SCORED HITS: Best 1 per Paper START-STOP: Audible - Last shot PENALTIES: Per USPSA Rules





2016 Florida Open Stage 9 Hold 'Em



Course Designer: Jenx/Smitty Rules:per USPSA Rules

START POSITION: Standing in shooting area, facing any direction, fingers touching any two cards on table.

GUN READY CONDITION: Loaded and holstered.

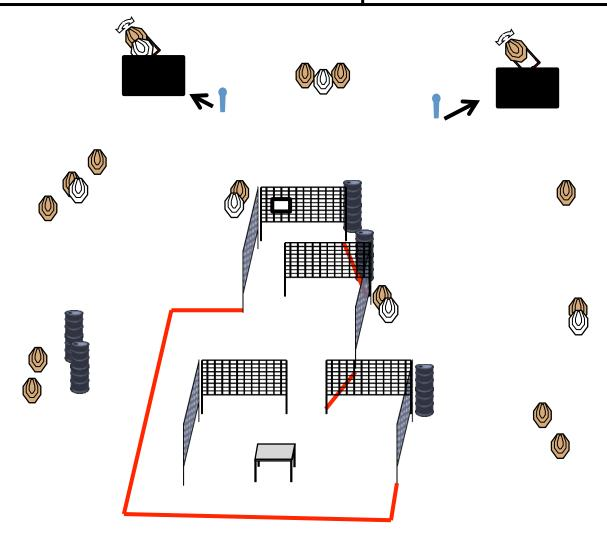
STAGE PROCEDURE: On signal, engage targets from within shooting area. Popper 1 activates Swinger 1. Popper 2 activates Swinger 2. Both Swingers remain visible.

SCORING: Comstock 32 Rounds, 160 Points

TARGETS: 15 Classic 2 Steel

SCORED HITS: Best 2 per Paper, Steel must fall

START-STOP: Audible - Last shot PENALTIES: Per USPSA Rules





2016 Florida Open Stage 10 The Flop



Course Designer: Jenx/Smitty Rules:per USPSA Rules

START POSITION: Standing in shooting area, both hands touching start stick.

GUN READY CONDITION: Loaded and holstered.

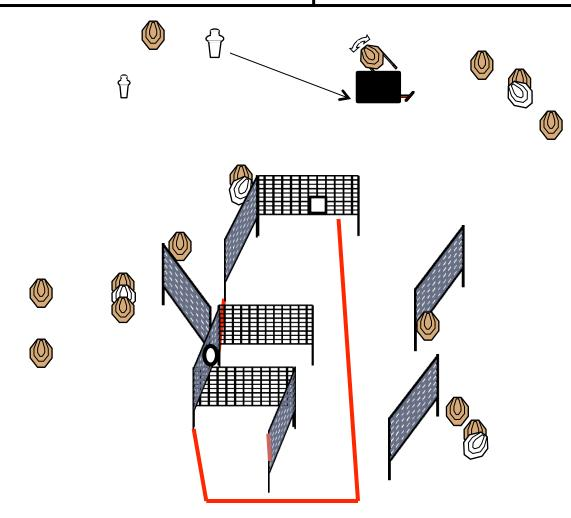
STAGE PROCEDURE: On signal, engage targets from within shooting area. Popper 2

Swinger 1.

SCORING: Comstock 30 Rounds, 150 Points

TARGETS: 14 Classic 2 Steel

Best 2 per Paper, Steel must fall Audible - Last shot SCORED HITS:





2016 Florida Open Stage 11

The River

Course Designer: Jenx/Smitty Rules:per USPSA Rules



START POSITION: Standing inside shooting area, one foot on each side of start stick, toes touching fault line, hands above respective shoulders.

GUN READY CONDITION: Loaded and holstered.

STAGE PROCEDURE: On signal, engage targets from within shooting area. P2 activates Swinger 1, P5 Activates MT 1. Both targets remain visible.

SCORING: Comstock 32 Rounds, 160 Points

TARGETS: 13 Classic 6 Steel

SCORED HITS: Best 2 per Paper, Steel must fall

START-STOP: Audible - Last shot **PENALTIES:** Per USPSA Rules

